# SEX, DRUGS, AND ROCK 'N' ROLL

**RESULTS SUMMARY 2023** 

In 2023, we conducted the annual Sex, Drugs, and Rock 'n' Roll survey. 794 young people aged 15-29 years completed the online survey. We asked about their sexual behaviours, knowledge of sexually transmissible infections (STIs), pornography use, perceptions of long COVID, and alcohol and other drug use.

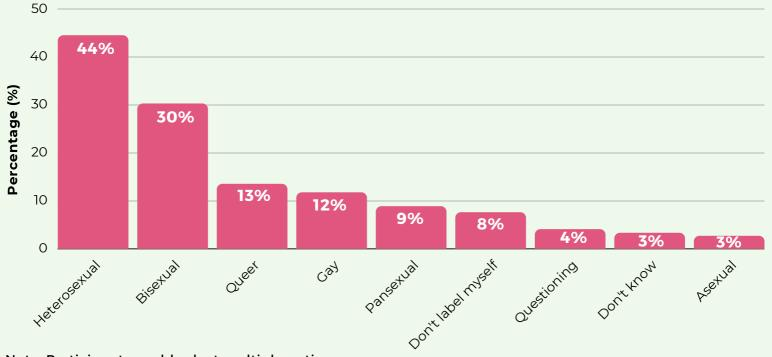
#### **Demographics**

- The average age was 23 years
- 87% were born in Australia
- 69% were currently studying at high school, university, or TAFE
- 58% lived with their parent/s

#### **Gender Identity**

- 55% woman
- 34% man
- 13% non-binary

#### **Sexual Identity**



Note: Participants could select multiple options for gender and sexual identity

## Sexual Behaviours

82% ever had oral sex

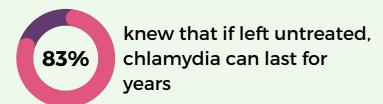
73% ever had vaginal intercourse

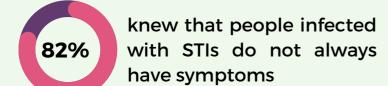
**35%** ever had anal intercourse

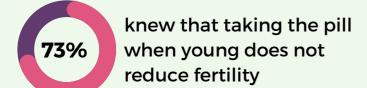
### Of the 566 people who reported penetrative vaginal or anal sex in the past 12 months...

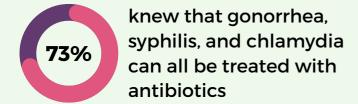
- 90% had a regular partner (boyfriend, girlfriend, other partner)
- 38% had a casual partner (one-night stand, friends with benefits)
- 34% had a new partner in the past 3 months
- 57% ever had an STI test
- 42% used a condom the last time they had vaginal sex (n=558)

#### **Knowledge of STIs**



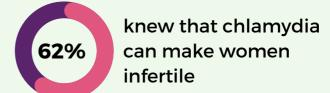


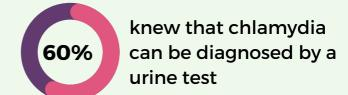


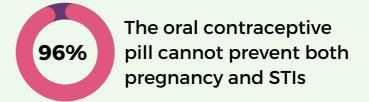


Participants were asked 7 questions about STIs. The average score was







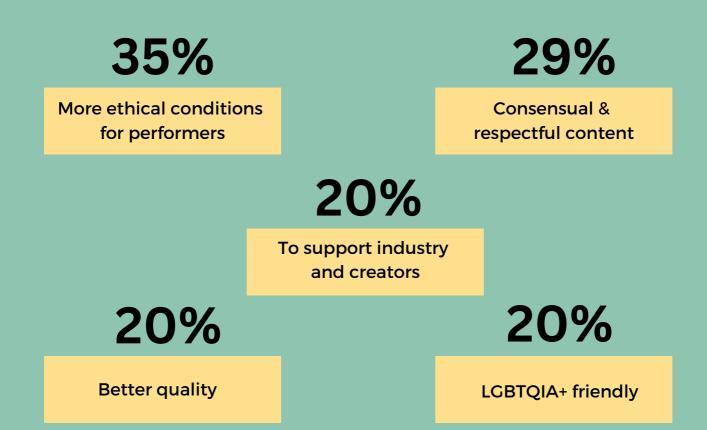


## Pornography

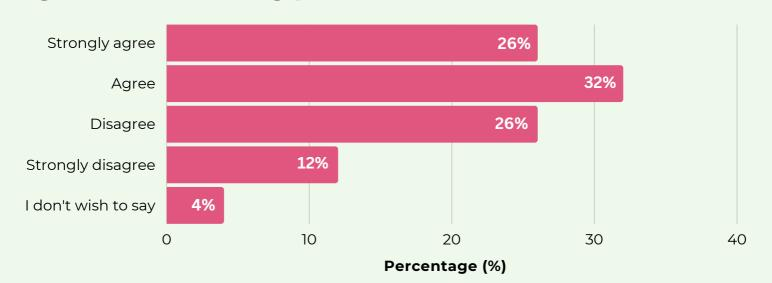


We asked participants...

# What features would make you willing to pay for porn?



# Should everyone have to verify their age before viewing porn?



## Long COVID

We defined as symptoms for >4 weeks following infection

- 79% reported ever having a short-term COVID-19 infection
- 11% of participants reported ever having long COVID
- 6% had a current long COVID infection

- Almost half (49%) of participants had family or friends who had experienced long COVID
- 15% needed to support family or friends in managing their infection





Cut down the amount of time spent on work or other activities




Had difficulty performing work or other activities



Accomplished less than they would have liked



Couldn't exercise as much as before





Were limited in the kind of work or other activities

## **Alcohol & Other Drug Use**

86% drank alcohol in the past year

**50%** had ever used an e-cigarette

10% were current smokers



the average age participants reported drinking alcohol for the first time

#### Illicit Drugs



- 61% had ever used illicit or non-prescribed drug
- Of these participants,
   52% had done so in the last month



Note: Participants could select multiple options \*non prescribed pharmaceuticals

## The study team would like to thank the young people who took part in this survey.

If you have any questions about the study or the results, please email:

Ana Orozco, <a href="mailto:ana.orozco@burnet.edu.au">ana.orozco@burnet.edu.au</a>

If you would like to talk with anyone about concerns or distress that have arisen from these results, please access the services below:



Check our moodboosting playlist from participants' favourite songs lifeline.org.au beyondblue.org.au/ headspace.org.au/



