



Evaluation of the potential impact of the global economic crisis on HIV epidemics in Southeast Asia

David Wilson, Richard Gray, Kelly-Jean Heymer, Alexander Hoare, Jisoo Kwon, Hla-Hla Thein, Heather Worth, John Kaldor

Background

Economic conditions around the world are likely to deteriorate in the short to medium term. The potential impact of this crisis on the spread of HIV is not clear. Government revenues and aid flows from international donors may face constraints, possibly leading to reductions in funding for HIV programs. Economic conditions (leading to increases in unemployment, for example) may also have an indirect impact on HIV epidemics by affecting the behaviour of individual people. Some behavioural changes may influence the rate of HIV transmission.

This report presents findings from a study that investigates the potential impact of the economic crisis on HIV epidemics through the use of mathematical modelling. The potential epidemiological impacts of changes in the economy are explored for two distinctly characterised HIV epidemics: (i) a well-defined, established, and generalised HIV epidemic (specifically **Cambodia**, where incidence is declining); (ii) an HIV epidemic in its early expansion phase (specifically **Papua New Guinea**, where incidence has not yet peaked). Country-specific data are used for both settings and the models calibrated to accurately reflect the unique HIV epidemics in each population in terms of both incidence and prevalence. Models calibrated to describe the past and present epidemics are then used to forecast epidemic trajectories over the next few years under assumptions that behavioural or program conditions may change due to economic conditions.

It should be noted that there are very limited solid data on how HIV/AIDS program funds may decrease or how social determinants related to HIV risk may change due to the economic crisis. Potential changes in key relevant factors were explored, along with sensitivity ranges around these assumptions, based on extensive discussions with in-country and international experts and stakeholders. As with all mathematical models, assumptions should be reviewed critically and results interpreted cautiously.

Evaluation of the potential impact of the global economic crisis on HIV epidemics in Southeast Asia

Acknowledgements

The authors would like to thank the following people for their advice and guidance through this project, particularly around the formation of assumptions about the potential change in behaviour due to changes in economy:

- Vonthanak Saphonn, National Centre for HIV/AIDS Dermatology and STDs, Cambodia
- Sarun Saramony, National Centre for HIV/AIDS Dermatology and STDs, Cambodia
- Michael O'Leary, World Health Organisation (Cambodia) and Cambodia Country Coordinating Mechanism for Global Fund
- Peter Siba, Papua New Guinea Institute for Medical Research
- Namarola Lote, Papua New Guinea Institute for Medical Research
- William Yeka, Family Health International, Papua New Guinea
- Roslyn Morauta, Papua New Guinea Country Coordinating Mechanism for the Global Fund for AIDS, TB and Malaria
- Tony Barnett, London School of Economics and London School of Hygiene and Tropical Medicine
- Bill Bowtell, Pacific Friends of the Global Fund, Lowy Institute for International Policy
- Ashley Townshend, Pacific Friends of the Global Fund, Lowy Institute for International Policy
- David Carpenter, Australian Agency for International Development (AusAID)
- Robyn Biti, Australian Agency for International Development (AusAID)
- Deborah Muirhead, Australian Agency for International Development (AusAID)
- Andrew Laing, Australian Agency for International Development (AusAID)

The work presented in this report was directly commissioned and funded by the Commonwealth of Australia, represented by the Australian Agency for International Development ("AusAID"), of the Department of Foreign Affairs and Trade. This work builds upon other research in progress that is funded through the AusAID Australian Development Research Award scheme.

The National Centre in HIV Epidemiology and Clinical Research is funded by the Australian Government Department of Health and Ageing and is affiliated with the Faculty of Medicine, The University of New South Wales. Its work is overseen by the Ministerial Advisory Committee on AIDS, Sexual Health and Hepatitis.

This report was completed in May 2009.



HIV in Cambodia



The first case of HIV in Cambodia was detected in 1991. Cambodia's HIV epidemic is now a generalised one that has invaded diverse population groups. However, it is still largely driven by men visiting sex workers. There has been a strong commitment from the Cambodian government and external donors resulting in targeted public health interventions and a large scaleup of antiretroviral therapy (ART) access for HIV-infected people. Studies have indicated that declines in HIV trends in Cambodia are linked to behavioural changes in sex work: condom use between sex workers and clients increased to more than 90% by the mid-1990s compared to 30% in the late 1980s and the number of men visiting sex workers decreased from 20% to ~10% over the same period $^{1-6}$. If the economic crisis affects these factors then there is reason to believe that epidemic trends could be reversed.

HIV in Papua New Guinea



The first notified case of HIV in Papua New Guinea (PNG) was in 1987.

There was slow growth in the epidemic until 1994. PNG is now experiencing a steadily increasing HIV epidemic, which has been diagnosed in all PNG provinces. In PNG there are relatively high levels of transactional sex, partner exchange, mobility, physical and sexual violence, and gender inequality which have facilitated the spread of HIV. HIV is mainly transmitted heterosexually in PNG. Recent campaigns have led to increases in condom use and HIV testing. First-line ART has started to roll out to people living with HIV and AIDS in numerous provinces. Numerous HIV programs are newly established and may be relatively fragile to economic reductions.

Expected economic forecasts

Economies in Asia and the Pacific vary considerably from country to country. According to the Asian Development Outlook Database ⁹, economic growth in 2009 is expected to fall across the entire region. The decline in growth is expected to result in more than 35 million additional people in Asia trapped in extreme poverty in 2009.

Cambodia's economy

Cambodia's strong economic growth over the past few years has slowed markedly, liquidity is contracting and property prices have fallen. This has also resulted in a sharp decline in the construction industry, along with decreases in manufacturing production, the garment industry, and services. Cambodia has felt the effects of political instability in Thailand and has



also similarly experienced a noticeable decrease in tourist arrivals ¹⁷. Because of its relatively small production base, concentration of exports and dependence on external flows in the market, the economy in Cambodia is particularly vulnerable to global financial perturbations. Cambodia's economy is still expected to contract in 2009 as the global economic slowdown will have a negative impact on exports. Five million Cambodians (35% of the population) are currently living in extreme poverty⁹ and this will increase even further if the economy continues to slow.

PNG's economy

commodity Strong prices have underpinned growth in PNG's economy and in government revenue in recent years. But GDP growth is expected to decline as the global economic downturn leads to reductions in exports and commodity production, and weaker growth in incomes. Increases in unemployment could be expected, especially in the mining industry. Many people in PNG are farmers who produce mainly for their own consumption, with some cashcrop production of products such as cocoa, copra, and coffee. However, severe flooding in the Highlands region in early 2009 will damage coffee and tea production, which usually peaks between March and June. PNG has high unemployment, just over half of its adult population is literate, and an estimated 40% of its population are in poverty⁹.

HIV-related factors that may change due to the economic crisis

Based on detailed discussions with key stakeholders and representatives from national HIV bodies in Cambodia and Papua New Guinea, as well as economists, behavioural researchers, and international policy and development experts, a list of major HIV-related risk factors were identified that may change as a result of the economic crisis (Table 1). This list is not exhaustive and there are other factors that are likely to be influenced by changes in the economy. However, these factors are thought to be the most important for potentially affecting HIV epidemics. These assumptions are aligned with a recent report by the Global Fund¹⁹ that assessed vulnerabilities to HIV/AIDS due to the economy. The economic crisis may have direct effects on HIV/AIDS program resources and indirect effects by affecting the social and behavioural interactions of people.

Direct effects on program resources

The global economic crisis makes commitments of overseas development assistance more uncertain. In PNG in 2008, for example, only 13% of funding for the HIV response came from the Government of PNG. These funding proportions are similar in Cambodia. Further, the **PNG** Government's own funding for HIV in 2009 decreased by 53% compared with 2008. There is concern that the financial crisis may make aid flows more volatile. Some donors have signalled their intention to scale back



their aid budgets. The largest contributor to HIV programs in Cambodia is the Global Fund: they were unable to fund all of their approved projects in the recent funding round. An additional 10% reduction in existing grants has been requested, directly affecting funds for HIV programs. The major funder of HIV programs in PNG is AusAID; the Global Fund sources treatment and related clinical expenses.

It has been identified that reductions in program funds may lead to:

- decreases in voluntary counselling and testing (VCT) services;
- decreases in education and prevention messages;
- changes in the availability of ART or slowed rate of increase in provision (see Table 1).

It is expected that VCT services will not expand as quickly as otherwise hoped but should remain fairly steady. Testing rates may decrease and reduction in counselling and other prevention services may lead to a reduction in condom use. VCT services are less well established in PNG compared with Cambodia and are potentially more volatile.

If campaigns and educational activities reduce then condom use may decline and the rate of partner change may increase. Similar relative changes may be expected in Cambodia and PNG. It should be noted that money is probably not a large constraint for condoms in PNG, but distribution is relatively low. In Cambodia there is almost universal access (~85%) to first-line ART for HIV-infected individuals who are eligible for treatment. In PNG provision of ART is currently scaling up; currently ~30% in need have access and the plan is to increase this to ~50-70% over 5 years. The majority of ART provision in both countries is funded by external sources. External economic pressures can have significant implications to treatment strategies and utilisation in both Cambodia and PNG.

Behavioural and social factors

The global economic crisis could have complex behavioural and social effects on heterogeneous groups of people. Key behavioural factors relevant to HIV epidemics that may be influenced by the economy include (Table 1):

- *increase in unemployment;*
- change in intravenous drug use;
- change in alcohol consumption and the prevalence of violence;
- change in migration patterns.

The economic downturn may lead to significant unemployment and in order to support themselves some unemployed individuals may turn to transactional sex work. It could be expected that the number of sex workers (supply) increases, but the number of men engaging their services (demand) decreases. In Cambodia it is anticipated that the total number of direct and indirect sex workers will increase, mainly due to a decline in the garment industry. This change could be expected to occur in the short-term. Reductions in tourist arrivals in



Evaluation of the potential impact of the global economic crisis on HIV epidemics in Southeast Asia

Cambodia will also decrease the demand for sex work. In PNG, a relatively large proportion of women engage in transactional sex of some form, particularly those not involved in other income-generating activities. As money is not always involved in transactional sex and it is more culturally acceptable in PNG, it is expected that transactional sex work could increase. However, only ~20% of adults are involved in formal Newly unemployed employment. individuals in PNG are likely to stay with their extended family in the short term and may turn to transactional sex work after 1-3 years.

With disposable income likely to decrease, use of intravenous drugs could be expected to decrease in numerous settings, including Cambodia. In PNG, intravenous drugs are not common.

Alcohol consumption is linked with decreased condom use and increased sexual assault which also tends to be unprotected. This is not thought to be a major problem in Cambodia. But in PNG, alcohol is commonly brewed at home and its consumption is expected to increase with higher unemployment.

Male migrant workers in Cambodia, particularly in the declining construction industry, are likely to return home to their regular female partners. In PNG, there is the rates of rural-to-urban migration have led to net population growth in urban settings. It is expected that increased unemployment will reduce the flow of people moving from rural to urban settings. People losing employment from the mining sector in PNG may go to towns for other employment. The expectation is for a net decrease in migration to urban areas.

A mathematical transmission model for HIV epidemics

Mathematical models are useful for understanding complex epidemics as they contain explicit mechanisms linking individual-level behaviours with population-level outcomes (e.g., incidence and prevalence). Models can be used to understand and forecast epidemics according to different scenarios due to interventions or changes in behaviour or programs.

A mathematical transmission model was developed to describe the HIV epidemics in Cambodia and PNG and to forecast expected epidemic trends in the future. The model describes the risk of HIV acquisition for six population subgroups: (1) males, (2) male clients of female sex workers (including other core groups of men), (3) men who have sex with men (and possibly women) (MSM), (4) injecting drug users (IDUs), (5) females, and (6) female sex workers (FSWs). The model includes heterogeneous interactions between all of these population groups to reflect the polymorphous nature of sexual behaviour and mixing in these settings³⁴. The model is split into two components. Firstly, a risk equation is applied to each population subgroup to



estimate the overall risk of HIV acquisition per person per year. Secondly, a country-level dynamic model based on ordinary differential equations is used to forecast potential trends in HIV epidemics. A schematic diagram of the model is shown in Figure 1; this is replicated for urban and rural settings in PNG with migration between locations. Assumptions informing the models are presented in Table 2. Figure 1: Schematic diagram of mathematical model

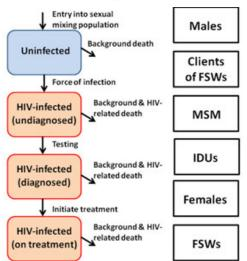


Table 1: Assumptions around possible change in HIV-related risk factors due to the economy (absolute changes are assumed for condom use and treatment uptake; others are relative changes)

Risk factor HIV programs		Potential change within 12 months		
		Cambodia	PNG	
VCT services	Optimistic	HIV testing steady	HIV testing steady	
	_	condom use steady	condom use steady	
	Intermediate	HIV testing rate $\downarrow 5\%$	HIV testing $\downarrow 7.5\%$	
		condom use $\downarrow 5\%$	condom use $\downarrow 7.5\%$	
	Pessimistic	HIV testing rate↓ 10%	HIV testing $\downarrow 15\%$	
		condom use $\downarrow 10\%$	condom use $\downarrow 15\%$	
Education and prevention	Optimistic	condom use steady	condom use steady	
		partner change steady	partner change steady	
	Intermediate	condom use $\downarrow 5\%$	condom use $\downarrow 5\%$	
		partner change ↑ 3%	partner change $\uparrow 3\%$	
	Pessimistic	condom use $\downarrow 10\%$	condom use $\downarrow 10\%$	
		partner change $\uparrow 5\%$	partner change $\uparrow 5\%$	
Availability of antiretroviral	Optimistic	↑ 10% over 5 years	\uparrow 40% over 5 years	
therapy (coverage of diagnosed)	Intermediate	$\downarrow 2.5\%$ over 5 years	$\uparrow 25\%$ over 5 years	
	Pessimistic	\downarrow 5% over 5 years	\uparrow 10% over 5 years	
Change in behaviour of people		Cambodia	PNG	
Unemployment	Optimistic	no. sex workers steady	no. sex workers steady	
		demand for SW \downarrow 10%	demand for SW steady	
	Intermediate	no. sex workers $\uparrow 10\%$	no. sex workers ↑ 5%	
		demand for SW \downarrow 5%	demand for SW \uparrow 5%	
	Pessimistic	no. sex workers $\uparrow 5\%$	no. sex workers $\uparrow 10\%$	
		demand for SW steady	demand for SW \uparrow 10%	
Intravenous drug use	Optimistic	drug use ↓ 10%	condom use steady	
(Cambodia); Change in condom			sex activity steady	
use and sexual activity due to	Intermediate	drug use ↓ 5%	condom use $\downarrow 10\%$	
alcohol consumption (PNG)			sex activity ↑ 5%	
	Pessimistic	drug use steady	condom use $\downarrow 20\%$	
			sex activity ↑ 15%	
Migration	Optimistic	regular partners steady	Steady, 15% in urban	
	T	contact w/ partners \uparrow 7.5%	14% in urban	
	Intermediate Pessimistic	contact w/ partners ↑ 15%	13% in urban	



Parameter	Cambodia	Urban PNG	Rural PNG	
Males		•		
Average number of regular sexual partners per year	0.58^{a}	27,8	2 ^{7,8}	
Average number of casual sexual partners per year	0.88 ^a	6.9 ¹⁰⁻¹²	9 ^a	
Condom use in casual partnerships with general females	30% ¹³⁻¹⁶	10%8	10% ⁸	
Condom use in regular partnerships with general females	30% ¹³⁻¹⁶	5% ¹⁰	5% ^a	
Prevalence of HIV	$0.8\%^{33,34}$	1% ¹⁸	$2\%^{18}$	
Prevalence of other sexually transmitted infections	1% ^a	5% ^{18, 20-22}	$15.7\%^{21}$	
Male clients of female commercial sex workers		•		
Proportion of the population	$\frac{6.5\%^{23}}{62^{24,25}}$	26%	0% ^a	
Number of visits to sex workers per year	$62^{24, 25}$	18 ^{7, 12, 26, 27}	N/A	
Condom use in acts between clients and sex workers	95% ²⁴	60% ^{8, 10}	N/A	
Prevalence of HIV	5% ^a	2% ¹⁸	N/A	
Prevalence of other sexually transmitted infections	1.5% ^a	1.5% ^{18, 20-22}	N/A	
Men who have sex with men (MSM)		•	1	
Proportion of the population	1.5% ²⁸⁻³³	3% ^{8, 10}	3% ^{8, 10}	
Average number of male sexual partners per year	$25^{24,35}$	30 ^{10, 12}	5 ^a	
Average number of female sexual partners per year	3 ^{24, 35}	30 ^{10, 12}	10 ^a	
Condom use in penetrative acts between MSM	80% ^{24, 35}	23% ^{10, 12, 18}	7.5% ^a	
Condom use in penetrative acts between MSM and women	80% ^{24, 35} 80% ^{24, 35}	50% ^{10, 12, 18}	7.5% ^a	
Prevalence of HIV	7.5% ^{35 36}	2.5% ^a	3% ^a	
Prevalence of other sexually transmitted infections	1.3% ^{24, 35}	20% ¹²	20% ^a	
Injecting drug users (IDUs)				
Proportion of the population	0.25% ^{38-41 43}	0% ^a	0% ^a	
Average number of injecting partners per year	2 ⁴⁵		N/A	
Average frequency of injecting per year	40046-48	N/A		
Percentage of injections that share injecting equipment	10%45	N/A		
Percentage of shared syringes that are cleaned before re-use	75% ⁵¹	N/A		
Average number of regular sexual partnerships	0.25-0.75 ^{16, 52, 53}	N/A		
Average number of contacts IDUs have with FSWs per year	$2^{16,52}$	N/A		
Prevalence of HIV	15% ⁵¹	N/A		
Prevalence of other sexually transmitted infections	16% ⁵¹		N/A	
Females (including those that engage in transactional sex)	10/0		1.071	
Prevalence of HIV	$0.8\%^{54,55}$	$1.5\%^{18}$	2% ¹⁸	
Prevalence of other sexually transmitted infections	1% ⁵⁶	6% ^{20, 21}	$15.7\%^{21}$	
Sexual behaviour parameters		ale behavioural values		
Female commercial sex workers (FSWs)	Duluilee with hid			
Proportion of the population	1.5% ⁵⁷⁻⁵⁹	$2\%^{26}$	0% ^a	
Average number of regular sexual partnerships	0.5 ^{24, 35}	$1.4^{12, 26, 60}$	N/A	
Condom use in acts between FSWs and regular partners	85% ^{24, 61}	40% ^{8, 10}	N/A N/A	
Average number of casual sexual partnerships, outside sex	3.2 ^{24, 35}	8.9 ^a	N/A N/A	
work, that FSWs have per year	5.2	0.7	11/21	
Condom use in acts between FSWs and casual partners	80% ^{24, 35}	60% ^{18, 26}	N/A	
Prevalence of HIV	15% ⁵⁴	15% ^{27, 62, 63}	N/A N/A	
	3.5% ⁵⁶	25% ^{27, 64}	N/A N/A	
Prevalence of other sexually transmitted infections	1 50/ 50			

(a) Assumption. The population is split 1:1 between men and women for Cambodia and 1.2:1 for PNG⁶⁵. The model also assumes the following. The presence of an STI increases HIV transmission risk by 4-5 fold^{66.74}. A casual partnership involves 1 penetrative sex act and a regular partnership involves 75-100 acts per year. The baseline probability of HIV transmission per sexual act is 0.0008 for female-to-male transmission ⁷⁵⁻⁷⁹, 0.001 for male-to-female transmission ⁷⁵⁻⁷⁹, and 0.008 for male-to-male transmission ^{77, 80, 81}. Treatment reduces this rate by 95% ⁸⁴. HIV transmission risk using a contaminated needle/syringe is 0.01^{82, 83}. The effectiveness of condoms is 90% ⁸⁵⁻⁸⁹ and cleaning of syringes has effectiveness of 75% ⁹⁰⁻⁹². People remain in the sexually mixing population for 45 years for PNG and 35 years for Cambodia, the rate of diagnosis of HIV-infection (i.e., testing rate) increased linearly from 0.14 (2003) to 0.5 (2009) for Cambodia, and is taken to be 0.2 for urban PNG and 0.12 for rural PNG. The time from infection to AIDS-related death for untreated HIV-infected individuals is 10 years^{78, 93-96}, and rate of death for treatment-eligible individuals on ART is 0.05 97-104. The rate at which diagnosed cases initiate therapy is taken to linearly increase from 0 in 2003 to 1.2 in 2009 for Cambodia. Before 2009, this rate is taken to be 0.25 and 0.125 for urban and rural PNG, respectively, and then increases to match treatment plans. The rate at which HIV-infected people on ART stop treatment is assumed to be 0.5.



Potential change in HIV risk

Based on the parameters and assumptions around potential changes due to the economic crisis, the risk of acquiring HIV infection per year was determined for each population subgroup. These calculations were translated into average incidence estimates per person for conditions before and after the impact of the economic crisis (Figures 2, 3).

In Cambodia, the factors that may be of greatest concern are:

• decreases in VCT and education. In PNG, the factors that may be of greatest concern are:

- increases in violence and alcohol;
- decreases in ART roll out;
- decreases in VCT and education.

Thus, the economic effect on HIV treatment and prevention programs could have a greater impact than those related to increases in unemployment.

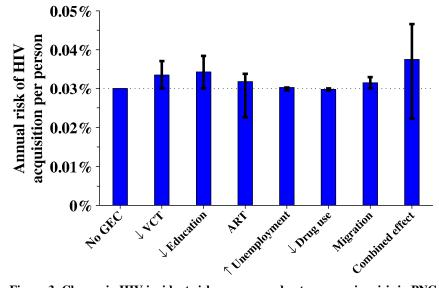
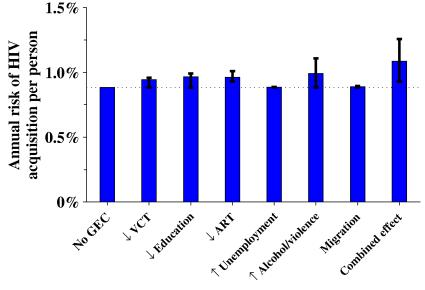


Figure 2: Change in HIV incident risk per person due to economic crisis in Cambodia (error bars denote incidence rates due to optimistic and pessimistic assumptions)

Figure 3: Change in HIV incident risk per person due to economic crisis in PNG (error bars denote incidence rates due to optimistic and pessimistic assumptions)





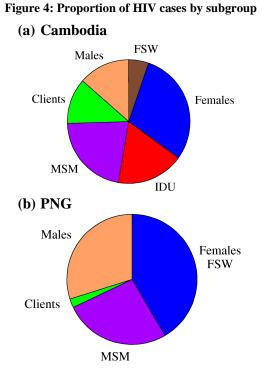


Evaluation of the potential impact of the global economic crisis on HIV epidemics in Southeast Asia

The proportions of all HIV infections attributable to each route of exposure and population subgroup are unlikely to change substantially due to the economic crisis since the change in risk per person is relatively small (the estimated proportions are illustrated in Figure 4). But the impact of potential changes due to the economy in certain population groups may influence the overall epidemic trends in terms of the number of new infections, diagnoses, and burden of HIV-related morbidities and mortalities.

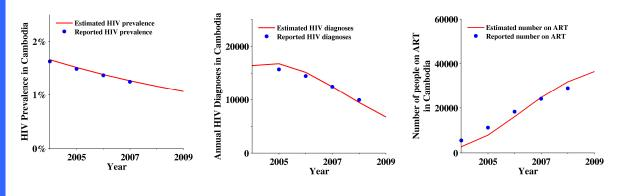
Potential epidemiological impact of the economy on HIV epidemics

The annual risk of acquiring HIV infection per uninfected person was calculated as a weighted average across all population subgroups. This informed the 'force of infection' for a dynamic epidemic transmission model to describe the history of HIV epidemics. The mathematical model accurately reflected the HIV epidemics in Cambodia and in PNG, with regards to HIV notifications, prevalence, and treated cases (Figures 5, 6).

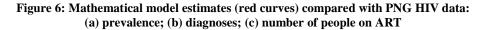


These models were used to forecast the expected trajectories of HIV epidemics over the next 3 years according to assumptions around changes to HIV programs or behaviour (Table 1). The expected impact of the economic crisis on HIV notifications and incident infections in Cambodia and PNG, according to intermediate assumptions regarding each potential scenario are presented in Figures 7, 8.

Figure 5: Mathematical model estimates (red curves) compared with Cambodian HIV data: (a) prevalence; (b) diagnoses; (c) number of people on ART







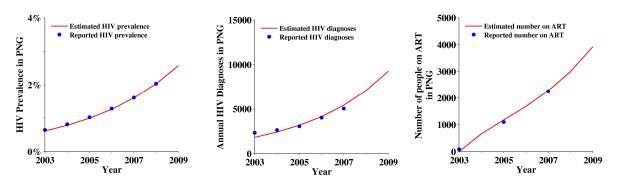
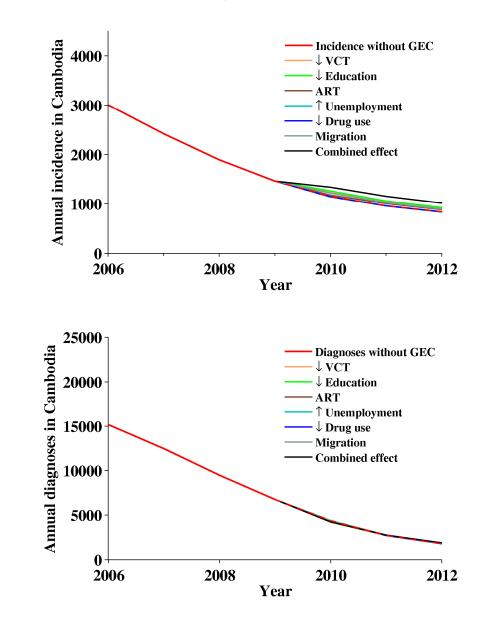


Figure 7: Model-based projections of (a) HIV incidence, (b) number of HIV diagnoses in Cambodia based on changes due to the economy

(a)

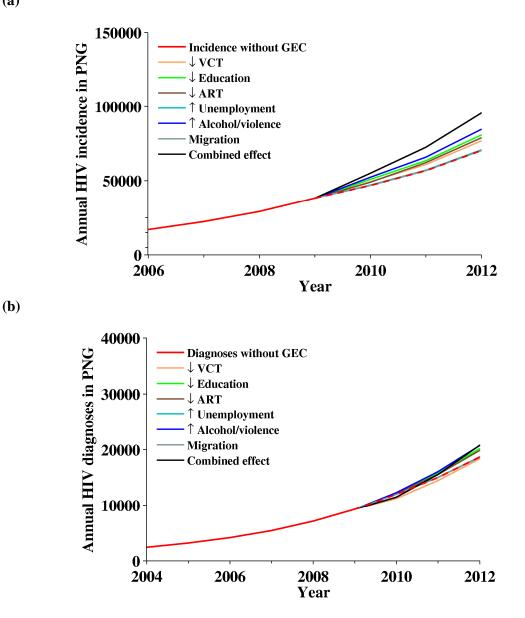
(b)





Evaluation of the potential impact of the global economic crisis on HIV epidemics in Southeast Asia Figure 8: Model-based projections of (a) HIV incidence, (b) number of HIV diagnoses in PNG based on changes due to the economy





The model suggests that the economic crisis may have a relatively modest impact on the number of HIV cases in Cambodia and PNG. In Cambodia, the number of incident cases of HIV may increase slightly (by a maximum of approximately 15%), particularly if changes in VCT and education lead to reductions in HIV testing and condom use, and increases in partner change (Figure 7).

However, the actual numbers of diagnoses expected in Cambodia due to the economic crisis are unlikely to differ from expectations independent of the crisis (Figure 7). This is because of the relatively large pool of undiagnosed infections in Cambodia that are being diagnosed at a relatively constant rate even with some changes to VCT. Thus, the effect of the economy on the HIV epidemic in



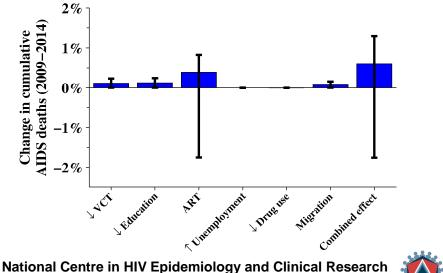
Evaluation of the potential impact of the global economic crisis on HIV epidemics in Southeast Asia

Cambodia could be 'hidden' by the surveillance system. It is highly important, for monitoring the true extent of the epidemic, and for preventing new incident infections that VCT services are maintained, if not increased.

In contrast, both HIV incidence and diagnoses in PNG could be affected by the economic crisis (Figure 8). Intermediate assumptions around behaviour change associated with increases in violence and alcohol use could lead to an increase in incidence and new diagnoses of 20% and 11% respectively. Pessimistic assumptions (Table 1) could lead to a maximum increase of 46% and 24% in the number of HIV infections and by 2012. diagnoses However, moderate assumptions for most potential scenarios lead to relatively little change in overall infections and diagnoses (Figure 8). The combined effect of all scenarios may lead to increases in incidence and diagnoses of ~35% and 14%, respectively.

surprisingly, Perhaps the models predicted that a reduction in the coverage or rollout of ART will not cause a large increase in the number of HIV infections (Figures 2,3,7,8). But it could be expected that changes in the provision or ART may have a significant effect on the number of HIV/AIDS-related deaths. The models were used to estimate the relative change in the number of HIV/AIDS deaths with and without the potential effects of the economic crisis (see Figures 9,10). It was found that the coverage of ART over the next few years is the most important factor in determining the number of AIDSrelated deaths in Cambodia. However, the total number of AIDS-related deaths in Cambodia is unlikely to be highly influenced by the economic crisis (Figure 9). In contrast, the number of AIDS-related deaths in PNG could potentially be highly affected by changes in conditions due to the economy (Figure 10).

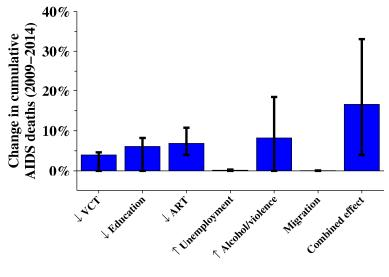
Figure 9: Expected percentage change in the cumulative number of HIV/AIDS related deaths in Cambodia due to economic influences on key HIV-related factors. Error bars denote optimistic and pessimistic assumptions.





Evaluation of the potential impact of the global economic crisis on HIV epidemics in Southeast Asia

Figure 10: Expected percentage change in the cumulative number of HIV/AIDS related deaths in PNG due to economic influences on key HIV-related factors. Error bars denote optimistic and pessimistic assumptions.



Currently, availability of ART is relatively low in PNG but it is starting to scale-up. There are plans for large increases in the rollout of ART in the coming years. If the economy reduces this planned provision of ART then it could greatly affect the number of AIDS-related deaths (by ~15%, Figure 10). Other factors that may lead to increased incidence (such as decreases in condom use) could contribute to increases in AIDS-related deaths (Figure 10).

Conclusions

Although the current economic crisis has primarily been driven by global markets emanating capital from Western countries, it has progressed to affect real economies all around the world. The influence of changes in economy on social epidemiology is uncertain. It is widely believed that poverty tends to increase ones likelihood of taking sexual risks, particularly for women ³⁴.

But in contrast, economic growth and increased wealth can be associated with the spread of HIV because greater disposable income produces greater opportunities for purchasing drugs and sex. However, it is also possible that people in crisis are more likely to take risks. There is an absence of reliable data to indicate the true extent of change in social determinants of HIV transmission due economic to variations, particularly in specific settings. More effective action is required to ascertain such behavioural shifts and then to respond in ways to prevent adverse consequences for HIV incidence, morbidities and mortalities.

This study identified key HIV-related risk factors that may change as a result of the economic crisis; pessimistic, intermediate, and optimistic scenarios were considered for each factor (based on consultancy with international and in-country experts and stakeholders). A mathematical model was used to simulate the expected epidemiological



Evaluation of the potential impact of the global economic crisis on HIV epidemics in Southeast Asia

effect in two distinct settings, namely, Cambodia and PNG. This was conducted to determine whether the economic crisis may potentially have a significantly adverse impact on HIV epidemics, a beneficial impact, or negligible effect. It was found that:

- decreases in HIV programs (such as VCT and ART rollout) will likely have a greater impact on the HIV epidemic than changes in unemployment (leading to greater sex work) and injecting drug use;
- HIV risk, incidence, and diagnoses are likely to be affected only modestly due to the economy;
- the epidemic profiles in established and emerging epidemics are not likely to alter significantly due to the economic crisis;
- securing the provision of ART is important for reducing HIV/AIDS-related deaths, particularly in PNG.

These findings are consistent with other reports on the potential impact of the global economic downturn on HIV/AIDS epidemics ¹⁹. The current study highlights the high importance of maintaining HIV programs, particularly VCT services and the provision of ART. These programs are largely funded by external sources and small perturbations in their services can have noticeable affects on HIV epidemics in Cambodia and PNG. In Cambodia, VCT and ART are wellestablished. More costly second-line ART needs to increased in Cambodia

as the rate of failure to first-line ART starts to increase. In PNG, both VCT services and first-line ART are relatively new initiatives and not very well-established. Any volatility in these programs could be largely detrimental to the HIV response in PNG. A major goal over the next 5-10 years in PNG is to strive toward universal treatment access and to increase access to VCT services.

Although the models developed in this study were calibrated to accurately reflect the unique epidemiology of Cambodia and PNG and were based on the best data available, they are caricatures of reality and cannot capture the full degree of complexity and heterogeneity that exists within population groups and transmissionrelated mixing, biology and virology, behaviour, and HIV programs. The models also do not consider treatment failure, drug resistance, and possible transmission of drug-resistant strains of HIV. More importantly, the results presented here are based on assumptions about what can potentially change due to the economic crisis (Table 1). This set of assumptions is the most crucial and largest limitation of this study, due to the difficulty in ascertaining the accuracy, or likelihood, of the assumptions within the environment of the global economic crisis. The results of this study should be critically reviewed in the context of the specific assumptions that informed them. However, the modelling results do suggest that prevention efforts must continue among the core groups in both settings (Figure 4) and among those most at



Evaluation of the potential impact of the global economic crisis on HIV epidemics in Southeast Asia

risk due to changes in the economy. But the trends in HIV epidemics are not expected to change markedly in the coming years.

This may indicate the relative independence of HIV risk from economic exigencies. However, the global crisis may have more impact on those living with HIV in terms of access to therapy (affording transport to the clinic etc) but maybe also in terms of food security and its affect on disease progression. This was not considered in the current model.

The last decade has been strong economically, enhancing international efforts to manage the HIV pandemic ³⁷. For example, funds have been intensified and mobilized for the large scale-up of ART in resourceconstrained countries⁴². The majority of funds for HIV prevention, care and treatment in Cambodia and in PNG are externally funded from the Global Fund. international government development organisations (such as AusAID), and non-government organisations.

But the United Nations health-related targets of the Millennium Development Goals are unlikely to be achieved by 2015⁴⁴, and it is also doubtful that all commitments for HIV programs will be fully realized. Some donors have signalled their intention to scale back their aid budgets. Country offices have suggested that there are no indications of a decline in HIV funding for ART and the planned expansions continue. should However. anv downturn in the funds available for the

provisions of antiretroviral drugs may result in declining supplies, a smaller range of medications, particularly second and third line medications, and decreased availability to life-sustaining ART for the many people in need. This could also result in poorer treatment compliance, increased viral resistance and possibly transmission of resistant viral strains. HIV prevention efforts may also be unsustainable due to decreases in program funding. A judicious mix of funding sources and disbursement channels could be important for responding to HIV epidemics⁴⁹. It is important that Governments take greater funding responsibility for HIV programs. This is particularly pertinent PNG. where Government for expenditure for HIV has decreased (despite an increasing epidemic).

This study demonstrated that even modest changes in behaviour due to current economic trends can lead to noticeable increases in the number of new HIV infections. In an age where HIV still infects more people than the rate of ART roll-out ⁵⁰, it is still a state of emergency for responding to HIV/AIDS. Therefore, it is of very high importance that funding for HIV programs is maintained, if not increased, by external donors and governments, regardless of the economic conditions. However, this should be considered in the context that reducing poverty and unemployment, and increasing provision of food are probably the most demanding economic-related concerns to be overcome.



References

- 1. UNAIDS. Relationship of HIV and STD declines in Thailand to behavior change A synthesis of existing studies. UNAIDS Key Materials Publication 1998.1998.
- 2. Cambodian Working Group on HIV/AIDS Projection. Projections for HIV/AIDS in Cambodia 2000-2010. Phnom Penh: National Center for HIV/AIDS, Dermatology and STD;2002.
- 3. Thai Working Group on HIV/AIDS Projection. Projections for HIV/AIDS in Thailand: 2000-2020. Bangkok: Division of AIDS, Ministry of Public Health;2001.
- **4.** Gorbach PM, Sopheab H, Phalla T, et al. Sexual bridging by Cambodian men: potential importance for general population spread of STD and HIV epidemics. *Sexually transmitted diseases*. Jul 2000;27(6):320-326.
- 5. Hanenberg R, Rojanapithayakorn W. Changes in prostitution and the AIDS epidemic in Thailand. *AIDS Care*. Feb 1998;10(1):69-79.
- Hanenberg RS, Rojanapithayakorn W, Kunasol P, Sokal DC. Impact of Thailand's HIV-control programme as indicated by the decline of sexually transmitted diseases. *Lancet.* Jul 23 1994;344(8917):243-245.
- 7. Jenkins C. HIV/AIDS, Culture, and Sexuality in Papua New Guinea. *Cultures and Contexts Matter Understanding and Preventing HIV in the Pacific*. Manila: Asian Development Bank; 2006:1-69.
- 8. Millan J, Yeka W, Obiero W, Pantumari J. HIV/AIDS Behavioural Surveillance Survey Within High Risk Settings: Papua New Guinea 2006.
- Asian Development Outlook 2009: Rebalancing Asia's Growth. Available: http://www.adb.org/Documents/Books/ADO/2009/ (accessed 1 May 2009).2009.
- UNGASS 2008 Country Progress Report: Papua New Guinea: PNG National AIDS Council Secretariat and Partners 2008.
- 11. Jenkins C, Alpers M. Urbanization, youth and sexuality: insights for an AIDS campaign for youth in Papua New Guinea. *P N G Med J.* Sep 1996;39(3):248-251.
- 12. Maibani-Michie G, Yeka W. Baseline Research for Poro Sapot Project: Final Pre-Intervention Research Report2005.
- **13.** Douthwaite MR, Saroun L. Sexual behaviour and condom use among unmarried young men in Cambodia. *Aids Care-Psychological and Socio-Medical Aspects of Aids/Hiv.* Jul 2006;18(5):505-513.
- 14. Punpanich W, Ungchusak K, Detels R. Thailand's response to the HIV epidemic: yesterday, today, and tomorrow. *AIDS Educ Prev.* Jun 2004;16(3 Suppl A):119-136.
- 15. UNDP. Thailand's response to HIV/AIDS: progress and challenges. Bangkok2004.
- Rongkavilit C, Naar-King S, Chuenyam T, Wang B, Wright K, Phanuphak P. Health risk behaviors among HIVinfected youth in Bangkok, Thailand. J Adolesc Health. Apr 2007;40(4):358 e351-358.
- 17. Ministry of Tourism, available: http://www.mot.gov.kh, (Accessed 5 May 2009).
- 18. NAC. The 2007 Estimation Report on the HIV Epidemic in Papua New Guinea. 2007.
- **19.** Averting a human crisis during the economic downturn: policy options from the World Bank's Human Development Network (available at http://siteresources.worldbank.org/NEWS/Resources/AvertingTheHumanCrisis.pdf; accessed 12 May, 2009)2009.
- 20. NDOH. The 2007 HIV and STI Surveillance Annual Report2008.
- **21.** Rezza G, Danaya RT, Wagner TM, et al. Human herpesvirus-8 and other viral infections, Papua New Guinea. *Emerging Infectious Diseases.* Sep-Oct 2001;7(5):893-895.
- 22. Suarkia D, Lupiwa T. Health implications for Papua New Guinea of chlamydial infections. *Papua New Guinea Medical Journal*. Jun 1995;38(2):73-78.
- 23. NCHADS. *Report of a Cencus Workshop HIV Estimates and Projections for Cambodia 2006-20012.* Phoom Penh: Minsitry of Health; 25-29 June 2007 2007.
- 24. Chhorvann C. Behavioral Sentinel Surveillance. 2007;
- http://www.nchads.org/Publication/dissemination/BSS%202007%20EN.pdf.
- 25. Buckingham RW, Moraros J, Bird Y, Meister E, Webb NC. Factors associated with condom use among brothel-based female sex workers in Thailand. *AIDS care*. Jul 2005;17(5):640-647.
- **26.** Jenkins C. *The Transex Project: Sex and Transport Workers, Police and Security Men in Papua New Guinea*: UNAIDS;2000.
- Mgone C, Passey M, Anang J, et al. Human Immunodeficiency Virus and Other Sexually Transmitted Infections Among Female Sex Workers in Two Major Cities in Papua New Guinea. Sexually Transmitted Infections. 2002;29(5):265-270.
- **28.** Liu A, Kilmarx P, Jenkins RA, et al. Sexual initiation, substance use, and sexual behavior and knowledge among vocational students in northern Thailand. *International family planning perspectives*. Sep 2006;32(3):126-135.
- **29.** van Griensven F, Kilmarx PH, Jeeyapant S, et al. The prevalence of bisexual and homosexual orientation and related health risks among adolescents in northern Thailand. *Archives of sexual behavior*. Apr 2004;33(2):137-147.
- **30.** van Griensven F, Thanprasertsuk S, Jommaroeng R, et al. Evidence of a previously undocumented epidemic of HIV infection among men who have sex with men in Bangkok, Thailand. *AIDS (London, England)*. Mar 25 2005;19(5):521-526.
- Beyrer C, Eiumtrakul S, Celentano DD, Nelson KE, Ruckphaopunt S, Khamboonruang C. Same-sex behavior, sexually transmitted diseases and HIV risks among young northern Thai men. AIDS (London, England). Feb 1995;9(2):171-176.
- 32. Kitsiripornchai S, Markowitz LE, Ungchusak K, et al. Sexual behavior of young men in Thailand: regional differences and evidence of behavior change. J Acquir Immune Defic Syndr Hum Retrovirol. Jul 1 1998;18(3):282-288.
- 33. Baxter D. Bangkok's MSM HIV Explosion Precursor for Asia's Mega-cities? HIV Australia. July 2006;5(2).
- 34. Pisani E. The Wisdom of Whores: Bureaucrats, Brothels, and the Business of AIDS: Boydell & Brewer; 2008.
- 35. NCHADS. Cambodian STI Survey 2005: Key Risk Behaviours and STI Prevalence. Phnom Penh: NCHADS;2006.
- **36.** UNAIDS, WHO. UNAIDS/WHO Epidemiological Fact Sheets on HIV and AIDS, Thailand, 2008 Update2008.
- **37.** Gordon JG. A critique of the financial requirements to fight HIV/AIDS. *Lancet.* Jul 26 2008;372(9635):333-336.
- 38. Cambodian Rehabilitation and Development Board (CRDB), Council for the Development of Cambodia (CDC). Success in HIV / AIDS National Response And Challenges in The Future: Cambodia Development Cooperation Forum. 2007; http://www.cdc-crdb.gov.kh/cdc/first_cdcf/session1/response_hiv_aid_eng.htm.



- **39.** Koopman J. Modeling infection transmission. *Annual review of public health.* 2004;25:303-326.
- **40.** Aceijas C, Friedman SR, Cooper HL, Wiessing L, Stimson GV, Hickman M. Estimates of injecting drug users at the national and local level in developing and transitional countries, and gender and age distribution. *Sexually transmitted infections.* Jun 2006;82 Suppl 3:iii10-17.
- **41.** Wattana W, van Griensven F, Rhucharoenpornpanich O, et al. Respondent-driven sampling to assess characteristics and estimate the number of injection drug users in Bangkok, Thailand. *Drug and alcohol dependence.* May 14 2007.
- **42.** Curran J, Debas H, Arya M, Kelley P, Knobler S, Pray LE. *Scaling Up Treatment for the Global AIDS Pandemic: Challenges and Opportunities.* Washington DC: Institute of Medicine Committee;2004.
- **43.** Sunthornchart S, Linkins RW, Natephisarnwanish V, et al. Prevalence of hepatitis B, tetanus, hepatitis A, human immunodeficiency virus and feasibility of vaccine delivery among injecting drug users in Bangkok, Thailand, 2003-2005. *Addiction.* Oct 2008;103(10):1687-1695.
- 44. World Health Organization. *World health statistics 20082008*.
- **45.** Buavirat A, Page-Shafer K, van Griensven GJ, et al. Risk of prevalent HIV infection associated with incarceration among injecting drug users in Bangkok, Thailand: case-control study. *BMJ*. Feb 8 2003;326(7384):308.
- Perngmark P, Celentano DD, Kawichai S. Risk factors for HIV infection among drug injectors in southern Thailand. Drug and alcohol dependence. Sep 10 2003;71(3):229-238.
- **47.** Choopanya K, Des Jarlais DC, Vanichseni S, et al. Incarceration and risk for HIV infection among injection drug users in Bangkok. *Journal of acquired immune deficiency syndromes (1999)*. Jan 1 2002;29(1):86-94.
- **48.** Vanichseni S, Kitayaporn D, Mastro TD, et al. Continued high HIV-1 incidence in a vaccine trial preparatory cohort of injection drug users in Bangkok, Thailand. *AIDS (London, England)*. Feb 16 2001;15(3):397-405.
- **49.** Mean CV, Godwin P. Funding the HIV/AIDS programme in Cambodia: the experience of the health sector. *International Conference on AIDS*. Vol Barcelona, Spain (abstract no. G12759)2002.
- **50.** UNAIDS. 2008 Report on the global AIDS epidemic July 2008.
- Lang C, Kuhnle U. Intersexuality and alternative gender categories in non-Western cultures. *Hormone Research*. 2008;69(4):240-250.
- 52. Maticka-Tyndale E, Elkins D, Haswell-Elkins M, Rujkarakorn D, Kuyyakanond T, Stam K. Contexts and patterns of men's commercial sexual partnerships in northeastern Thailand: implications for AIDS prevention. *Social science & medicine (1982)*. Jan 1997;44(2):199-213.
- 53. Suntharasamai P, Martin M, Vanichseni S, et al. Factors associated with incarceration and incident human immunodeficiency virus (HIV) infection among injection drug users participating in an HIV vaccine trial in Bangkok, Thailand, 1999-2003. Addiction. Feb 2009;104(2):235-242.
- **54.** NCHADS. *HIV Sentinel Surveillance 20062008.*
- 55. UNAIDS, WHO. UNAIDS/WHO Epidemiological Fact Sheets on HIV and AIDS, 2008 Update2008.
- 56. Sopheab H, Morineau G, Neal JJ, Chhorvann C. 2005 Cambodia STI Prevalence Survey. Integrated Biological and behavioural Survey. Sexually transmitted infections and related behaviours among brothel-based female sex-workers, police, and men who have sex with men2008.
- Hsieh YH. Changing faces of commercial sex in Thailand: implications for the HIV/AIDS epidemic. Journal of acquired immune deficiency syndromes (1999). Aug 15 2002;30(5):537-540.
- 58. Matsuda Y. "It's not a Land of Fear and Despair: The HIV/AIDS Pandemic in Thailand". *AUICK Newsletter*. 1996(24). http://www.auick.org/database/apc/024/apc024/02.html.
- 59. Samrith C, Vonthanak S. Report on Sentinel Surveillance in Cambodia 1998: NCHADS;1998.
- **60.** Gare J, Lupiwa T, Suarkia DL, et al. High prevalence of sexually transmitted infections among female sex workers in the eastern highlands province of Papua New Guinea: correlates and recommendations. *Sexually Transmitted Diseases*. Aug 2005;32(8):466-473.
- 61. Shah N, Subhachaturas W, Shiraishi R, et al. Recruiting an emerging high-risk hidden population: male clients of female sex workers in Bangkok, Thailand, August to October 2007. 16th Conference on Retroviruses and Opportunistic Infections. Vol Montréal, Canada2009.
- 62. USAID. Papua New Guinea HIV/AIDS Health Profile. 2008.
- WHO, PNG N-NDoH. Consensus Report on STI, HIV and AIDS Epidemiology Papua New Guinea 2000:1-28.
- **64.** Yeka W, Maibani-Michie G, Prybylski D, Colby D. Application of respondent driven sampling to collect baseline data on FSWs and MSM for HIV risk reduction interventions in two urban centres in Papua New Guinea. *Journal of Urban Health.* Nov 2006;83(6 Suppl):i60-72.
- **65.** Vajdic CM, Middleton M, Bowden FJ, Fairley CK, Kaldor JM. The prevalence of genital Chlamydia trachomatis in Australia 1997-2004: a systematic review. *Sexual Health.* 2005;2:169-183.
- 66. Fleming DT, Wasserheit JN. From epidemiological synergy to public health policy and practice: the contribution of other sexually transmitted diseases to sexual transmission of HIV infection. Sex Transm Infect. Feb 1999;75(1):3-17.
- Galvin SR, Cohen MS. The role of sexually transmitted diseases in HIV transmission. *Nature Reviews Microbiology*. 2004;2(1):33-42.
- **68.** Bautista CT, Sanchez JL, Montano SM, et al. Seroprevalence of and risk factors for HIV-1 infection among South American men who have sex with men. *Sex. Transm. Infect.* Dec 2004;80(6):498-504.
- 69. Fleming DT, Wasserheit JN. From epidemiological synergy to public health policy and practice: the contribution of other sexually transmitted diseases to sexual transmission of HIV infection. Sex. Transm. Infect. Feb 1999;75(1):3-17.
- Galvin SR, Cohen MS. The role of sexually transmitted diseases in HIV transmission. Nat. Rev. Microbiol. Jan 2004;2(1):33-42.
- 71. Piot P, Laga M. Genital ulcers, other sexually transmitted diseases, and the sexual transmission of HIV. *Br. Med. J.* Mar 11 1989;298(6674):623-624.
- 72. Rottingen JA, Cameron DW, Garnett GP. A systematic review of the epidemiologic interactions between classic sexually transmitted diseases and HIV: how much really is known? *Sex. Transm. Dis.* Oct 2001;28(10):579-597.



- **73.** Simonsen JN, Cameron DW, Gakinya MN, et al. Human immunodeficiency virus infection among men with sexually transmitted diseases. Experience from a center in Africa. *N Engl J Med.* Aug 4 1988;319(5):274-278.
- 74. Read TRH, Hocking J, Sinnott V, Hellard M. Rick factors for incident HIV infection in men having sex with men: a case-control study. *Sexual health.* 2007;4:35-39.
- **75.** de Vincenzi I. A longitudinal study of human immunodeficiency virus transmission by heterosexual partners. European Study Group on Heterosexual Transmission of HIV. *N Engl J Med.* Aug 11 1994;331(6):341-346.
- **76.** Padian NS, Shiboski SC, Glass SO, Vittinghoff E. Heterosexual transmission of human immunodeficiency virus (HIV) in northern California: results from a ten-year study. *American journal of epidemiology*. Aug 15 1997;146(4):350-357.
- 77. Vittinghoff E, Douglas J, Judson F, McKirnan D, MacQueen K, Buchbinder SP. Per-contact risk of human immunodeficiency virus transmission between male sexual partners. *American journal of epidemiology*. Aug 1 1999;150(3):306-311.
- **78.** Gray RH, Wawer MJ, Brookmeyer R, et al. Probability of HIV-1 transmission per coital act in monogamous, heterosexual, HIV-1-discordant couples in Rakai, Uganda. *Lancet.* Apr 14 2001;357(9263):1149-1153.
- **79.** Wawer MJ, Gray RH, Sewankambo NK, et al. Rates of HIV-1 Transmission per Coital Act, by Stage of HIV-1 Infection, in Rakai, Uganda. *The Journal of infectious diseases*. May 1 2005;191(9):1403-1409.
- **80.** Koblin BA, Husnik MJ, Colfax G, et al. Risk factors for HIV infection among men who have sex with men. *AIDS* (*London, England*). Mar 21 2006;20(5):731-739.
- **81.** Read TRH, Hocking J, Sinnott V, Hellard M. Risk factors for incident HIV infection in men having sex with men: a case-control study. *Sexual Health*. 2007;4:35-39.
- **82.** Baggaley RF, Boily MC, White RG, Alary M. Risk of HIV-1 transmission for parenteral exposure and blood transfusion: a systematic review and meta-analysis. *AIDS (London, England).* Apr 4 2006;20(6):805-812.
- **83.** Hudgens MG, Longini IM, Jr., Vanichseni S, et al. Subtype-specific transmission probabilities for human immunodeficiency virus type 1 among injecting drug users in Bangkok, Thailand. *Am J Epidemiol.* Jan 15 2002;155(2):159-168.
- Wilson DP, Law MG, Grulich AE, Cooper DA, Kaldor JM. Relation between HIV viral load and infectiousness: a model-based analysis. *Lancet.* Jul 26 2008;372(9635):314-320.
- **85.** Davis KR, Weller SC. The effectiveness of condoms in reducing heterosexual transmission of HIV. *Fam. Plann. Perspect.* 1999;31:272-279.
- **86.** Weller SC, Davis KR. Condom effectiveness in reducing heterosexual HIV transmission. *Cochrane Database Syst Rev.* 2002;(1):CD003255.
- Pinkerton SD, Abtramson PR. Effectiveness of condoms in preventing HIV transmission. Soc. Sci. Med. 1997;44:1303-1312.
- Weller SC. A meta-analysis of condom effectiveness in reducing sexually transmitted HIV. Soc. Sci. Med. Jun 1993;36(12):1653-1644.
- **89.** Fitch TJ, Stine C, Hagar DW, Mann J, Adam MB, McIlhaney J. Condom Effectiveness: Factors that influence risk reduction. *Sex. Transm. Dis.* 2002;29:811-817.
- **90.** Abdala N, Gleghorn AA, Carney JM, Heimer R. Can HIV-1-Contaminated Syringes Be Disinfected? Implications for Transmission Among Injection Drug Users. *JAIDS Journal of Acquired Immune Deficiency Syndromes*. 2001;28(5):487-494.
- **91.** Siegel J, Weinstein M, Fineberg H. Bleach programs for preventing AIDS among iv drug users: modeling the impact of HIV prevalence. *Am J Public Health.* 1991;81(10):1273-1279.
- **92.** Abdala N, Crowe M, Tolstov Y, Heimer R. Survival of human immunodeficiency virus type 1 after rinsing injection syringes with different cleaning solutions. *Subst Use Misuse*. Mar 2004;39(4):581-600.
- **93.** Porter K, Zaba B. The empirical evidence for the impact of HIV on adult mortality in the developing world: data from serological studies. *AIDS*. Jun 2004;18 Suppl 2:S9-S17.
- **94.** Rangsin R, Chiu J, Khamboonruang C, et al. The natural history of HIV-1 infection in young Thai men after seroconversion. *J Acquir Immune Defic Syndr*. May 1 2004;36(1):622-629.
- **95.** Kilmarx PH, Limpakarnjanarat K, Kaewkungwal J, et al. Disease progression and survival with human immunodeficiency virus type 1 subtype E infection among female sex workers in Thailand. *J Infect Dis.* May 2000;181(5):1598-1606.
- **96.** Sabin CA, Devereux H, Phillips AN, et al. Course of viral load throughout HIV-1 infection. *J Acquir Immune Defic Syndr*. Feb 1 2000;23(2):172-177.
- 97. Wilson DP, Kahn J, Blower SM. Predicting the epidemiological impact of antiretroviral allocation strategies in KwaZulu-Natal: the effect of the urban-rural divide. Proc Natl Acad Sci U S A. Sep 19 2006;103(38):14228-14233.
- **98.** Costello C, Nelson KE, Suriyanon V, et al. HIV-1 subtype E progression among northern Thai couples: traditional and non-traditional predictors of survival. *Int J Epidemiol.* Jun 2005;34(3):577-584.
- **99.** Barbour JD, Hecht FM, Wrin T, et al. Higher CD4+ T cell counts associated with low viral pol replication capacity among treatment-naive adults in early HIV-1 infection. *J Infect Dis.* Jul 15 2004;190(2):251-256.
- 100. Costello C, Nelson KE, Suriyanon V, et al. HIV-1 subtype E progression among northern Thai couples: traditional and non-traditional predictors of survival. *Int. J. Epidemiol.* Jun 2005;34(3):577-584.
- **101.** Egger M, Hirschel B, Francioli P, et al. Impact of new antiretroviral combination therapies in HIV infected patients in Switzerland: prospective multicentre study. Swiss HIV Cohort Study. *Br. Med. J.* Nov 8 1997;315(7117):1194-1199.
- **102.** Egger M, May M, Chene G, et al. Prognosis of HIV-1-infected patients starting highly active antiretroviral therapy: a collaborative analysis of prospective studies. *Lancet.* Jul 13 2002;360(9327):119-129.
- **103.** Hogg RS, Heath KV, Yip B, et al. Improved survival among HIV-infected individuals following initiation of antiretroviral therapy. *JAMA*. Feb 11 1998;279(6):450-454.
- 104. Palella FJ, Jr., Delaney KM, Moorman AC, et al. Declining morbidity and mortality among patients with advanced human immunodeficiency virus infection. HIV Outpatient Study Investigators. N. Engl. J. Med. Mar 26 1998;338(13):853-860.





National Centre in HIV Epidemiology and Clinical Research



For further information contact: Associate Professor David Wilson Phone: +61 2 9385 0900 <u>dp.wilson@unsw.edu.au</u>